

362,000 Hours

# PF81Q- Reveal Enclosed Large Round Post Top

CATALOG NUMBER:

NOTES:

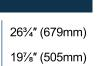
FIXTURE TYPE:

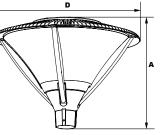
PROJECT:

DIME	NSI	ON	IS
------	-----	----	----

Diameter (D)

Height (A)





# **PRODUCT DESCRIPTION**

The PF81Q Reveal Architectural Enclosed Large Round Post Top is available in a Type V distribution designed to replace HID lighting systems up to 1000w MH or HPS. The fixture mounts to a pole top tenon. Typical area lighting applications include parking areas, walkways, and street lighting applications. Mounting heights of 12 to 30 feet can be used based on light level and uniformity requirements

# FEATURES

## Housing:

Die Cast Aluminum Housing, Integral Heat Sinking. Photocell Adaptable.

#### Listing & Ratings:

CSA: Listed for Wet Locations, ANSI/UL 1598, 8750 IP66 Sealed LED Compartment.

#### Finish:

Black Powdercoat Finish Over a Chromate Conversion Coating. Custom Colors Available Upon Request.

## Lens:

Clear UV-Stabilized Polycarbonate Array Lens to Seal LED Array. Prismatic Clear UV-Stabilized Polycarbonate Vandal-Resistant Outer Conical Lens.

#### **Mounting Options:**

Accommodates "P3" 2 7/8" O.D. x 3" Tenons

## EasyLED LED:

Aluminum Boards

### Wattage:

100w Array: 100w, System: 108w; (150-250w HID Equivalent) 176w Array: 176w, System: 190w; (400-1000w HID Equivalent)

#### Driver:

Electronic Driver, 120-277V, 50/60Hz or 347-480V, 50/60Hz; Less Than 20% THD and PF>0.90. Standard Internal Surge Protection 6kV. 0-10V Dimming Standard for a Dimming Range of 100% to 10%; Dimming Source Current is 150 Microamps.

#### Controls:

Fixtures Ordered with Factory-Installed Photocell or Motion Sensor Controls are Internally Wired for Switching and/or 1-10V Dimming Within the Housing. Remote Direct Wired Interface of 1-10V Dimming is Not Implied and May Not Be Available, Please Consult Factory. Fixtures are Tested with LEPG Controls and May Not Function Properly With Controls Supplied By Others. Fixtures are NOT Designed for Use with Line Voltage Dimmers.

#### Warranty:

5-Year Warranty for -40°C to +50°C Environment. See Page 2 for Projected Lumen Maintenance Table.

ORDERING I	NFORMA	TION			EXAMPLE: PF81QF	1X176U5KCBS	P
Model	Optics	Wattage	Driver	ССТ	Lens	Color	Options
<b>PF81Q</b> = Reveal Enclosed Large Round Post Top	F=Type V	<b>1X100</b> =100w <b>1X176</b> =176w	U=120-277V H=347-480V	3K=3000K* 4K=4000K 5K=5000K *176w Type V Only	C =Clear UV-Stabilized Polycarbonate Outer Conical Lens	<b>B</b> =Black <b>C</b> =Custom (Consult Factory)	SF =Single Fuse (120-277V Only) DF=Double Fuse (120-277V Only) SP=Surge Protection R3=3-Pin Twist Lock Photocell Receptacle R5=5-Pin Twist Lock Photocell Receptacle R7=7-Pin ANSI C136.41—2013 Twist Lock Photocell Receptacle S2=Microwave Sensor with Dimming for Mounting Heights of 8 to 40 <sup>°</sup> . (120-277V Only) S4=Microwave On/Off Motion Sensor for Mounting Heights of 8' to 19', (120-277V Only)

# LEDALUX®



Θz

## **ACCESSORIES & REPLACEMENT PARTS**



		ſ
	-	







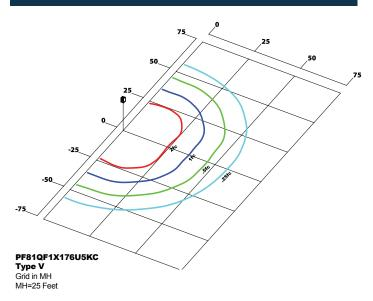
PF80PC P17

1	1 miles
117	P17123

Accesso (Order So		ment Pa Separate		
P18131	Twist Lock Non-Shorting (Open) Cap Disconnects Service to Fixture for Temporary or Permanent Dis-	PF80PC	Clear UV Lens.	
	abling (Fixture Always Off). IP65, 480V Maximum.	P17117	Internal N	
P18132	Twist Lock Shorting Cap Provides Fixed Service to Fixture (Fixture Always on). IP65, Rated Load 7200w		Mounting 50/60Hz	
	Tungsten.	P17123	Internally	
P18140	110-120VAC Instant Twist Lock Photocell		Sensor for 277VAC.	
P18150	120VAC Time Delay Twist Lock Photocell		ZIIVAC,	
P18152	277VAC Time Delay Twist Lock Photocell			
P18156	120-277VAC Universal Twist Lock Photocell			
P18157	480VAC Time Delay Twist Lock Photocell. For 480V use only.			

## **Replacement Parts** ely, Field Installed) V-Stabilized Polycarbonate Outer Conical Microwave Sensor with Dimming for ng Heights of 8 to 40'. 120-277VAC, y Mounted Microwave On/Off Motion for Mounting Heights of 8' to 19', 120-, 50/60Hz

## **PHOTOMETRIC DATA**



## **EPA (Effective Projected Area)**

EPA (Sq. Ft.)	Weight (Lbs.)
3.20	32 Lbs

PHOTOMETRIC PERFORMANCE			500	о сст	80 C	RI		400	о сст	80 C	RI		300	о сст	80 C	RI		
LED Board Watts	Drive Current (mA)	Input Watts	Optics	Lumens	LPW	В	U	G	Lumens	LPW	в	U	G	Lumens	LPW	в	U	G
EasyLED 176w	525	190	Type V Clear	16,405	86	3	2	2	16,101	85	3	2	2	15,299	68	3	2	2

# **PROJECTED LUMEN MAINTENANCE**

Data shown for 5000 CC	г		Compare to MH			
TM-21-11 Input V		Initial	25,000 Hrs	50,000 Hrs	100,000 Hrs	Calculated LED Life
L70 Lumen Maintenance @ 25°C / 77°F		1.00	0.98	0.96	0.92	362,000
L70 Lumen Maintenance @ 50°C / 122°F	All wattages up to and including 190w	1.00	0.96	0.92	0.84	183,000
L80 Lumen Maintenance @ 40°C / 104°F	July 10011	1.00	0.97	0.94	0.88	167,000

#### NOTES:

1. Projected per IESNA TM-21-11. Data references the extrapolated performance projections for the 525mA base model in a 25°C ambient, based on 10,000 hours of LED testing per IESNA LM-80-08. 2. Compare to MH box indicates suggested Light Loss Factor (LLF) to be used when comparing to Metal Halide (MH) systems.